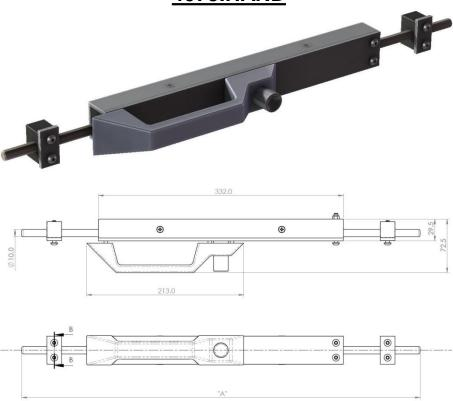
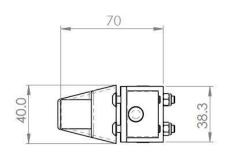
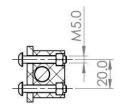




## **4073.HAND**







Configuration Table			
Part Number	Closed Length "A"	Extension Length	Load Per Pair (kg)
4073.HAND.0540	540	540	500
4073.HAND.1040	1040	1040	500
4073.HAND.1540	1540	1540	500
4073.HAND.2040	2040	2040	500

Options: Handles are available in Black and Yellow



## SECTION B-B

We recommend use the major axis, do not dismantle the slide! The maximum safe load is given for a fully extended pair of slides, mounted on the major axis, with a load spread uniformly along the inner beam.

## Material:

Handle - Cast alloy 6060 T6. Power coated matt paint finish. Bars – Stainless steel grade 304 Plastic parts – Polyamide, 30% glass fibre reinforced Plunger, casing & end stops – Machined 6060 T6 Aluminium Springs – 304 Stainless steel

'UK Company, Global Reach

## gsfslides.com / gsf-promounts.com